## СВЕТОДИОДЫ BEELED – ТЕХНИЧЕСКОЕ ОПИСАНИЕ

### Features

- ' High efficiency
- <sup>·</sup> Low Power consumption
- <sup>·</sup> General purpose leads
- <sup>·</sup> Selected minimum intensities
- <sup>·</sup> Available on tape and reel
- · Pb free

### Descriptions

- The series is specially designed for applications requiring higher brightness
- <sup>·</sup> The LED lamps are available with different
- colors, intensities, epoxy colors, etc
- Superior performance in outdoor environment

### **Usage Notes:**

- The ultra bright LED is an electrostatic insensitive device, so static electricity and surge will damage the LED. It is required to wear a wrist-band when handling the LED. All device, equipment, machinery, desk and ground must be properly grounded
- When using LED, it must use a protective resistor in series with DC current about 20mA

### Applications

- Status indicators
- <sup>·</sup> Commercial use
- <sup>·</sup> Advertising Signs
- <sup>·</sup> Back lighting

### **Device Selection Guide**

MODEL: 8034W2C-CSD-B



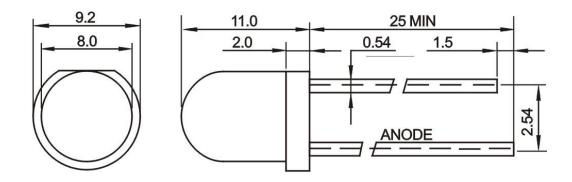


### СВЕТОДИОДЫ BEELED – ТЕХНИЧЕСКОЕ ОПИСАНИЕ

### MODEL: 8034W2C-CSD-B

	Cł	nip		
LED Part No.	Material	Emitted Color	Lens Color	
8034W2C-CSD-B	InGaN	White	Water clear	

Package Dimensions



### UNIT:mm

### Notes:

- <sup>·</sup> Other dimensions are in millimeters, tolerance is 0.25mm except being specified.
- <sup>·</sup> Protruded resin under flange is 1.5mm Max LED.
- <sup>·</sup> Bare copper alloy is exposed at tie-bar portion after cutting.

### Absolute Maximum Rating (Ta=25°C)

Parameter	Symbol	Absolute Maximum Rating	Unit
Forward Pulse Current	I <sub>FPM</sub>	70	mA

### СВЕТОДИОДЫ BEELED – ТЕХНИЧЕСКОЕ ОПИСАНИЕ

Forward Current	I <sub>FM</sub>	30	mA
Reverse Voltage	V <sub>R</sub>	5	V
Power Dissipation	P <sub>D</sub>	140	mW
Operating Temperature	Topr	-40~+80	°C
Storage Temperature	Tstg	-40~+100	°C
Soldering Heat (5s) Te		260	°C

### MODEL: 8034W2C-CSD-B

### **Electro-Optical Characteristics (Ta=25°C)**

Parameter	Symbol	Min.	Тур.	Max.	Unit	Test Condition
Luminous Intensity	Iv	6000	6800		mcd	IF=20mA(Note 1)
Viewing Angle	$2\theta_{1/2}$	20	25	30	Deg	(Note 2)
Peak Emission Wavelength	λp				nm	IF=20mA
Spectral Line Half-Width	$ riangle \lambda$	25	30	35	nm	IF=20mA
Forward Voltage	$V_{\rm F}$	2.9		3.5	V	IF=20mA
Reverse Current	I <sub>R</sub>			10	μΑ	VR=5V

#### Note:

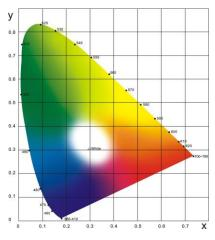
1. Luminous intensity is measured with a light sensor and filter combination that approximates the CIE eye-response curve.

2.  $\theta_{1/2}$  is the off-axis angle at which the luminous intensity is half the axial luminous intensity.

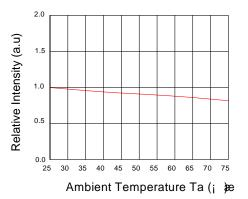
## СВЕТОДИОДЫ BEELED – ТЕХНИЧЕСКОЕ ОПИСАНИЕ

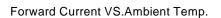
### MODEL: 8034W2C-CSD-B

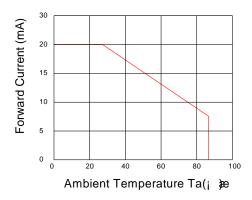
### **Typical Electro-Optical Characteristics Curves**

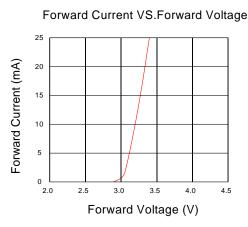


Relative Intensity VS. Ambient Temp

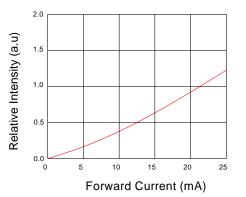


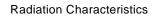


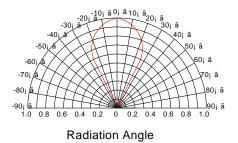




Forward Current VS.Relative Intensity







## СВЕТОДИОДЫ BEELED – ТЕХНИЧЕСКОЕ ОПИСАНИЕ

### MODEL: 8034W2C-CSD-B

### Notes

- 1. Above specification may be changed without notice. BEELED will reserve authority on material change for above specification.
- 2. When using this product, please observe the absolute maximum ratings and the instructions for using outlined in these specification sheets. BEELED assumes no responsibility for any damage resulting from use of the product which does not comply with the absolute maximum ratings and the instructions included in these specification sheets.
- 3. These specification sheets include materials protected under copyright of BEELED corporation. Please don't reproduce or cause anyone to reproduce them without BEELED's consent.